## We're pushing the limits of genetic medicine

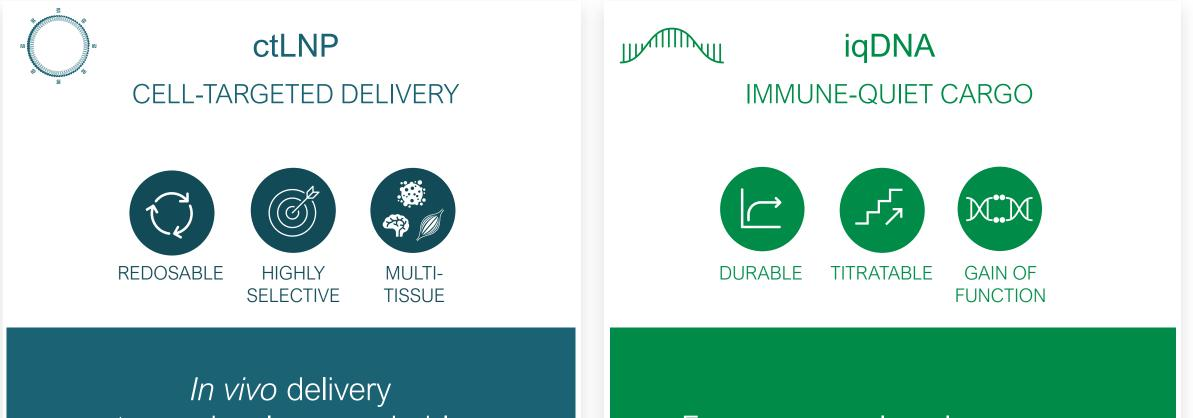
And our goal is no limits

October 2024

### **Forward Looking Statements**

Any statements in this presentation about future expectations, plans and prospects for the company, including statements about our strategic plans or objectives, technology platform, research and clinical development plans, and preclinical data and other statements containing the words "believes," "anticipates," "plans," "expects," and similar expressions, constitute forward-looking statements within the meaning of The Private Securities Litigation Reform Act of 1995. Actual results may differ materially from those indicated by such forward-looking statements as a result of various important factors, including: uncertainties inherent in the identification and development of product candidates, including the conduct of research activities, the initiation and completion of preclinical studies and clinical trials and clinical development of the company's product candidates; uncertainties as to the availability and timing of results from preclinical studies and clinical trials; whether results from preclinical studies will be predictive of the results of later preclinical studies and clinical trials; uncertainties regarding our novel technologies, including our immune-quiet DNA; uncertainties regarding the rapid enzymatic synthesis manufacturing process; challenges in the manufacture of genetic medicine products; whether the company's cash resources are sufficient to fund the company's operating expenses and capital expenditure requirements for the period anticipated; as well as the other risks and uncertainties set forth in the "Risk Factors" section of our most recent annual report on Form 10-K and guarterly report on Form 10-Q, which are on file with the Securities and Exchange Commission, and in subsequent filings the company may make with the Securities and Exchange Commission. In addition, the forward-looking statements included in this presentation represent the company's views as of the date hereof. The company anticipates that subsequent events and developments will cause the company's views to change. However, while the company may elect to update these forward-looking statements at some point in the future, the company specifically disclaims any obligation to do so. These forward-looking statements should not be relied upon as representing the company's views as of any date subsequent to the date on which they were made.

Two novel platforms – delivery and cargo – drive differentiated therapeutic opportunities



*In vivo* delivery to previously unreachable cell types and tissues

Express or replace large genes

## Portfolio focuses on novel approaches to three program areas





Low COGS drive scale, market uptake and share



**Cash runway to 2H 2027** to focus on building clinical programs

## Portfolio focuses on novel approaches to three program areas





Low COGS drive scale, market uptake and share



**Cash runway to 2H 2027** to focus on building clinical programs


> \*Hematopoietic stem cells (HSCs) \*Extended half-life factors (EHLs)

## Highly selective, potent ctLNP delivery is an ideal *in vivo* therapeutic approach for T cells and HSCs



Traditional LNPs are cleared by the liver and spleen, with little reaching the systemic circulation to access new cell types and tissues

### **Traditional LNPs**



99% CLEARANCE BY LIVER & SPLEEN very little LNP reaches systemic circulation

HALF-LIFE OF MINUTES very brief exposure to new tissues



LOW POTENCY AND SELECTIVITY limited on-target delivery and dose-response

MINIMAL UPTAKE by extrahepatic cell types and tissues

By avoiding liver and spleen clearance, ctLNP enables a platform approach to targeting previously unreachable cell types and tissues

### **Traditional LNPs**



99% CLEARANCE BY LIVER & SPLEEN very little LNP reaches systemic circulation

HALF-LIFE OF MINUTES very brief exposure to new tissues



LOW POTENCY AND SELECTIVITY limited on-target delivery and dose-response

MINIMAL UPTAKE by extrahepatic cell types and tissues

### GBIO cell-targeted LNPs

1% CLEARANCE BY LIVER & SPLEEN almost all ctLNP reaches systemic circulation

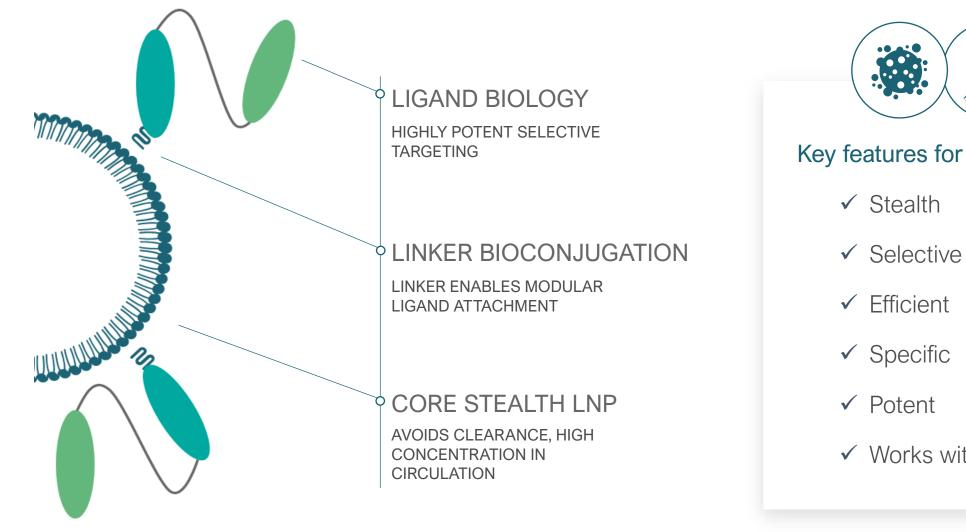
HALF-LIFE OF HOURS long exposure to new tissues

HIGH POTENCY AND SELECTIVITY efficient on-target delivery, large dose-response



HIGH UPTAKE by extrahepatic cell types and tissues

## ctLNP is a modular proprietary platform based on stealth, linker, and targeting

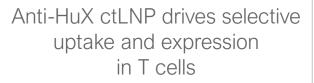


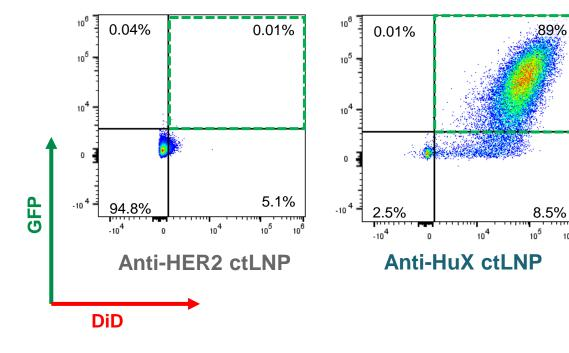
#### Key features for multi-tissue delivery

✓ Works with multiple payloads

## T cell ctLNPs demonstrate receptor-specific, dose-dependent uptake in vitro

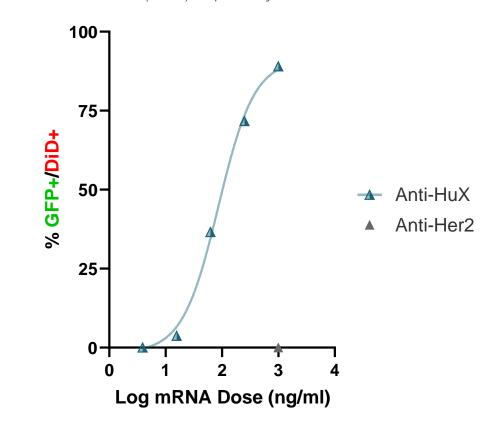
Anti-HER2 ctLNP does not drive uptake or expression in T cells



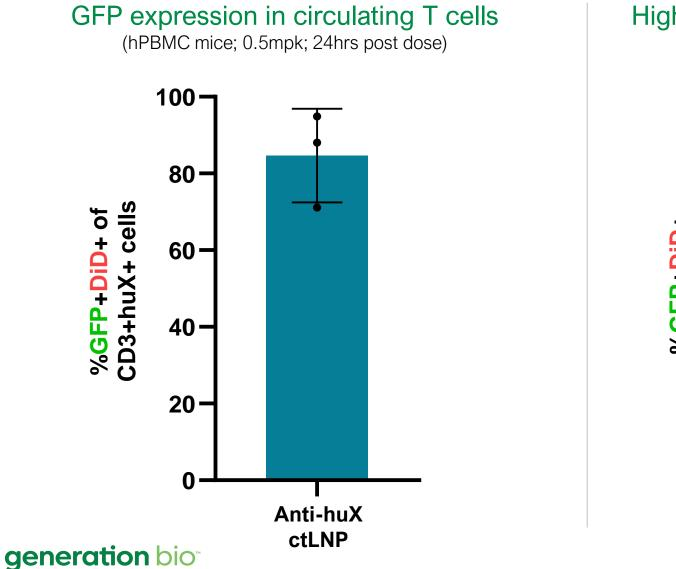


#### ctLNP uptake is dose-dependent

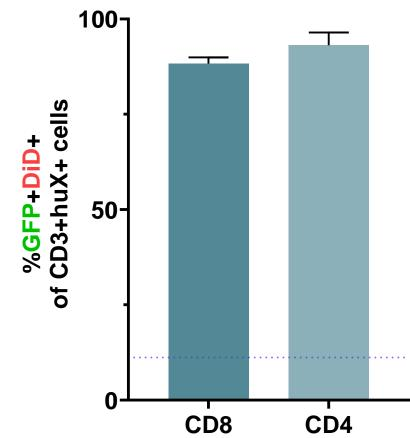
Dose Responsive uptake (DiD) and expression (GFP) in primary human T cells



## ctLNP drives highly efficient delivery to target-positive T cell population

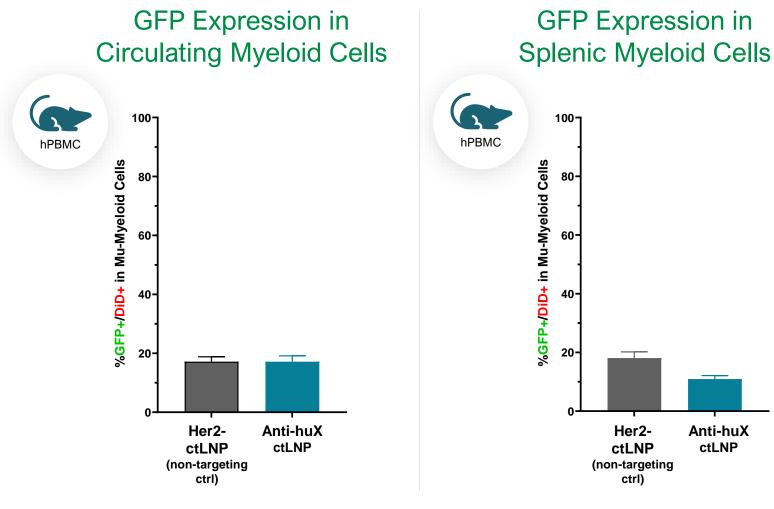


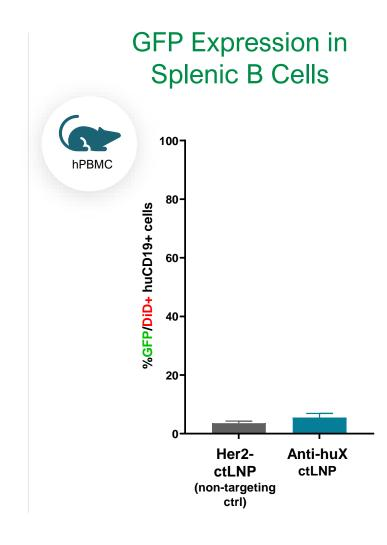
#### Highly efficient delivery to target expressing T cells



## Off-target uptake and expression remains at baseline for T cell ctLNP

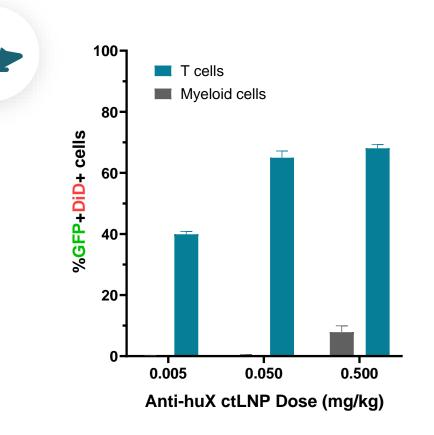
ctLNP



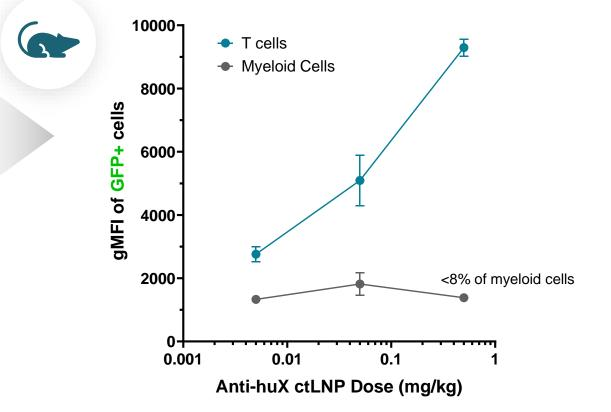


T cell ctLNP demonstrates potent and selective *in vivo* delivery, with dose response from 0.005 mg/kg to 0.5 mg/kg

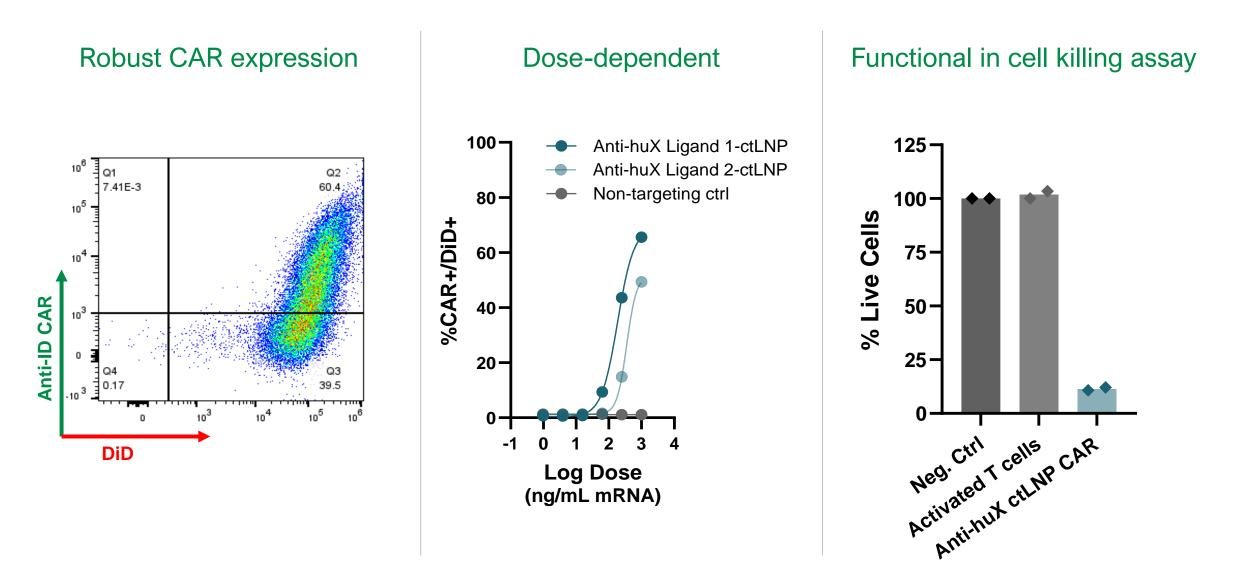
Efficient dose-dependent T cell transduction



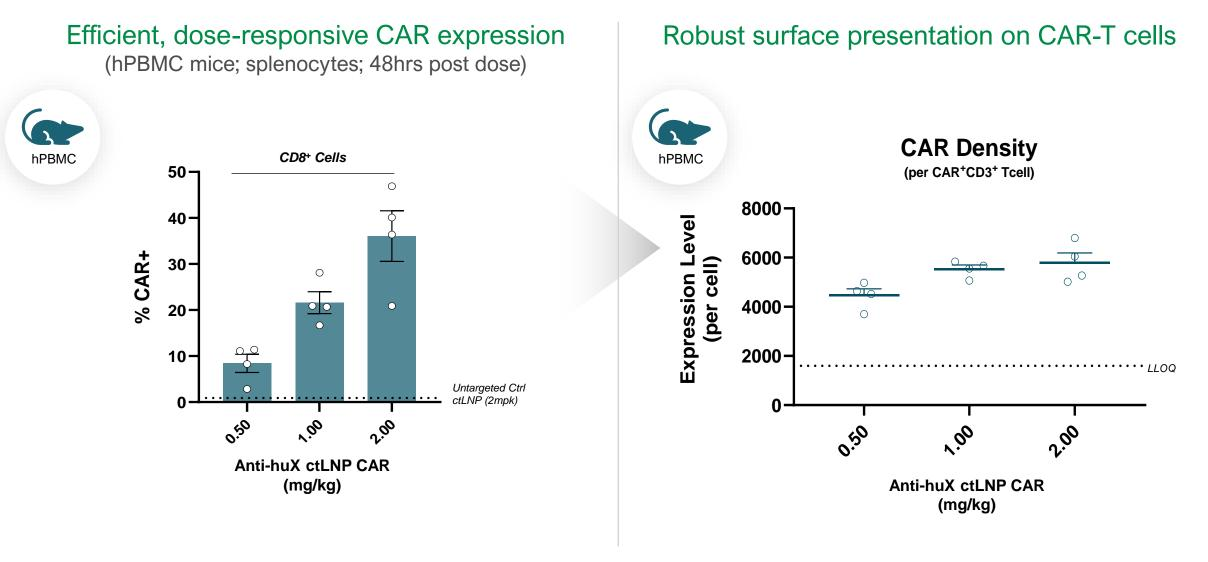
Expression in T cells increases with dose, without increase in off-target cell uptake



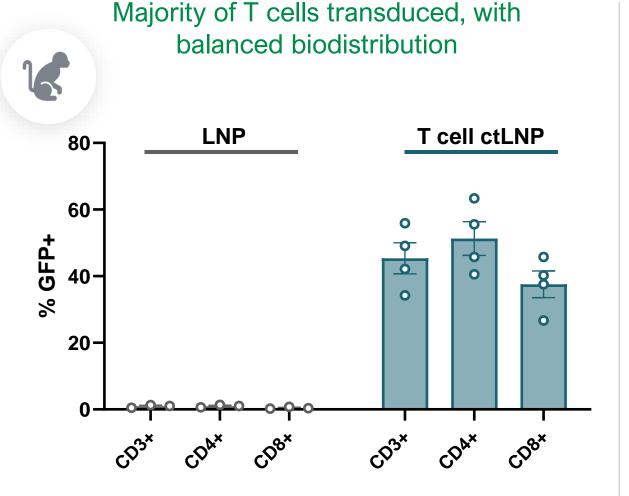
## T cell ctLNP drives high level of functional CAR expression in T cells in vitro

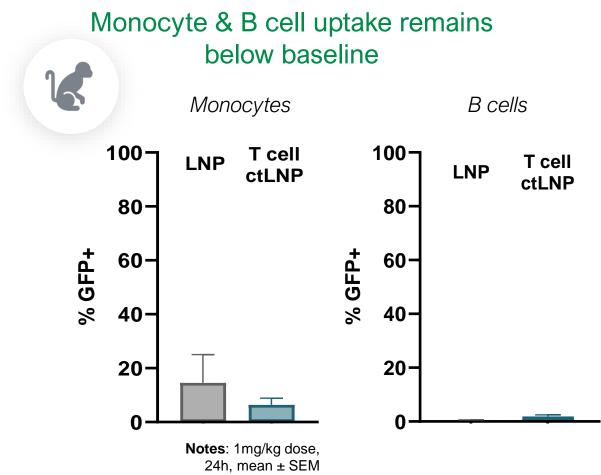


## T cell ctLNPs show robust uptake, expression of CAR encoding mRNA in vivo

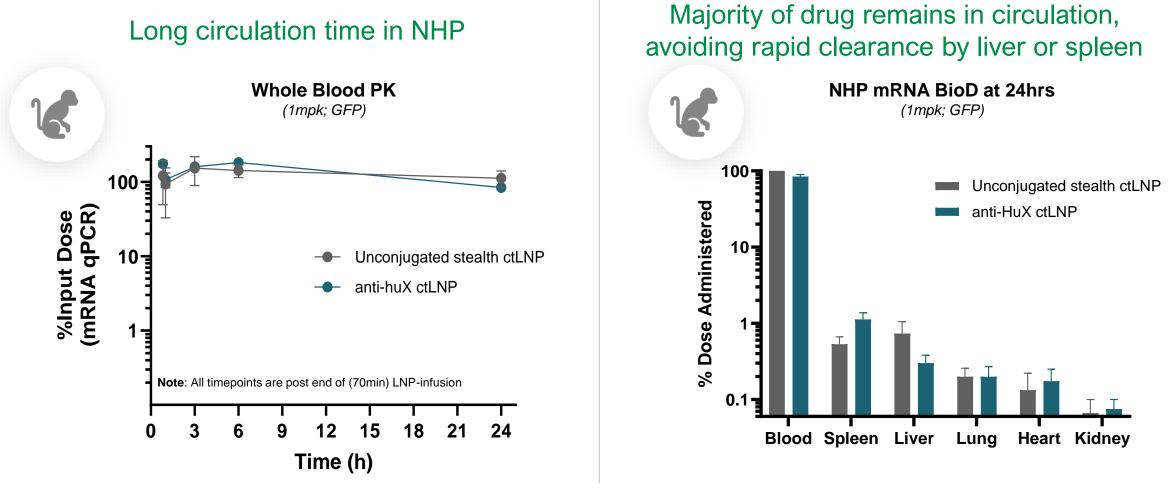


## Highly selective, in vivo delivery of mRNA to T cells confirmed in NHPs



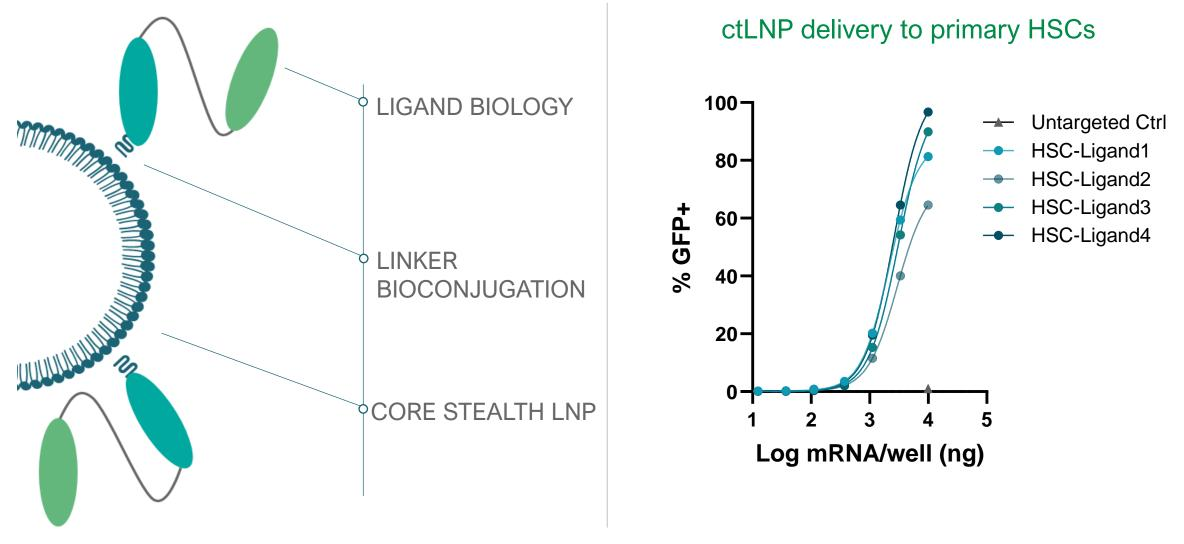


ctLNP base composition has long half-life in circulation and very low liver and spleen clearance in NHP

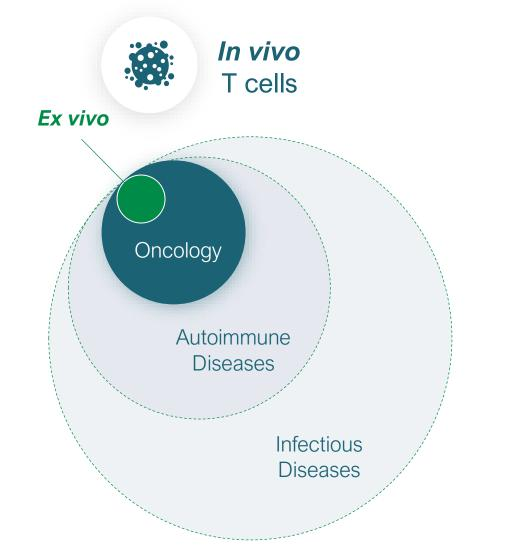


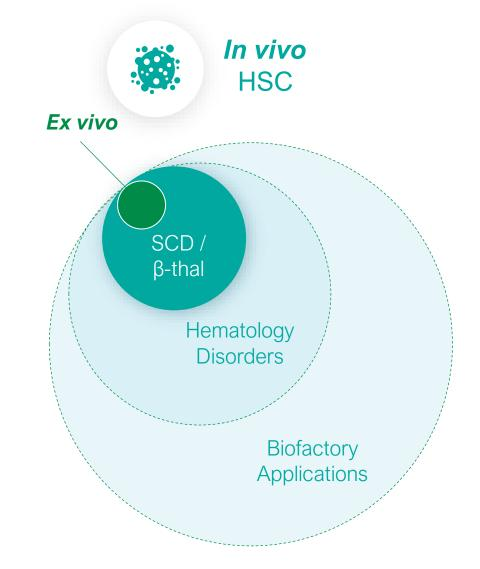
Consistent with mouse data with latest stealth ctLNP; majority of drug remains in circulation

We are deploying our ctLNP system to selectively target HSCs and other extrahepatic cell types



Redosable *in vivo* therapeutic profile expands the opportunity for T cells and HSCs, and drives growth into new areas





## Key 2024 milestones for in vivo T cell and HSC programs



#### In vivo T cells



- $\checkmark\,$  Stealth profile avoids liver and spleen
- ✓ Efficient, potent, selective delivery
- ✓ Highly tunable ligand system
- ✓ High levels of CAR expression
- ✓ CARs are functional
- Evaluate murine disease models to support program development

- ✓ Apply T cell learning to HSC targeting
- ✓ Identify HSC-specific ligands
- ✓ Confirm selective HSC uptake in vitro
- □ *In vivo* HSC delivery in humanized mice
- □ In vivo HSC editing in humanized mice

generation bio<sup>\*\*</sup>

\*Hematopoietic stem cells

## Portfolio focuses on novel approaches to three program areas





Low COGS drive scale, market uptake and share




**Cash runway to 2H 2027** to focus on building clinical programs

> \*Hematopoietic stem cells (HSCs) \*Extended half-life factors (EHLs)

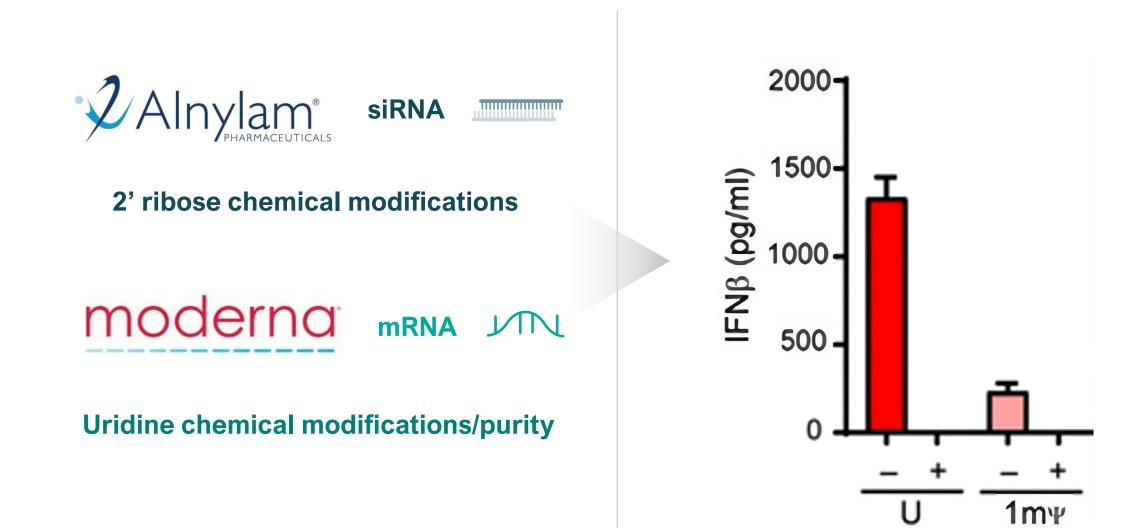
Winning in the evolving \$13B Hemophilia A market will require differentiation across three key dimensions

	Extended Half-Life	Bispecifics	gb
COVERAGE	5-15%	15%	5-50%
DURATION	1 week	1-3 weeks	3-5 years
ACCESS	Limited	Limited	Global
			Expanding 'Hemophilia Free' Space for Patients

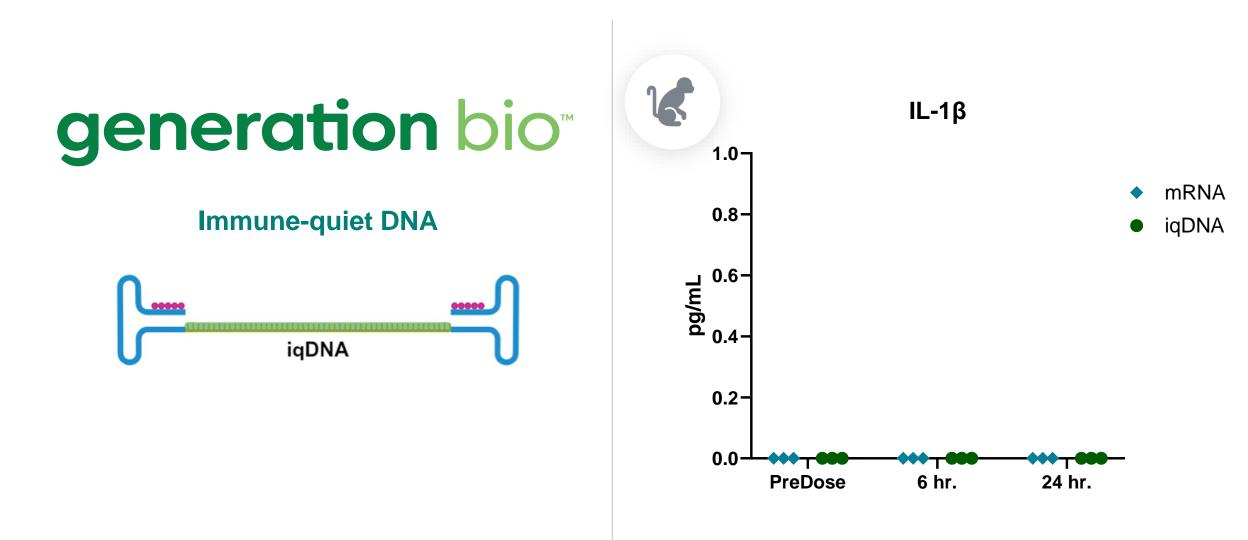
## GBIO is bringing the unique features of DNA to non-viral genetic medicine



Immune-quiet cargo was the gating innovation for RNA therapeutics

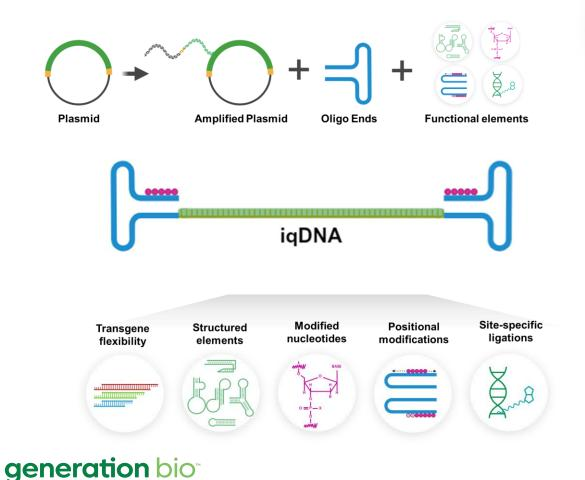


Immune-quiet DNA (iqDNA) is the gating innovation for DNA therapeutics

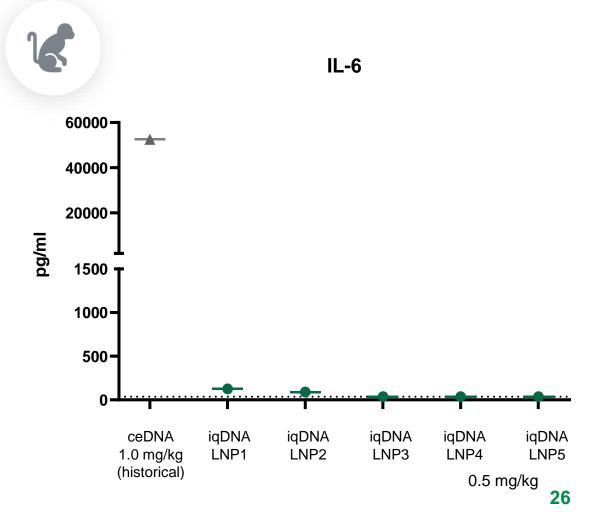


We invented iqDNA using rapid enzymatic synthesis (RES), a proprietary cellfree production method that continues to drive optimization

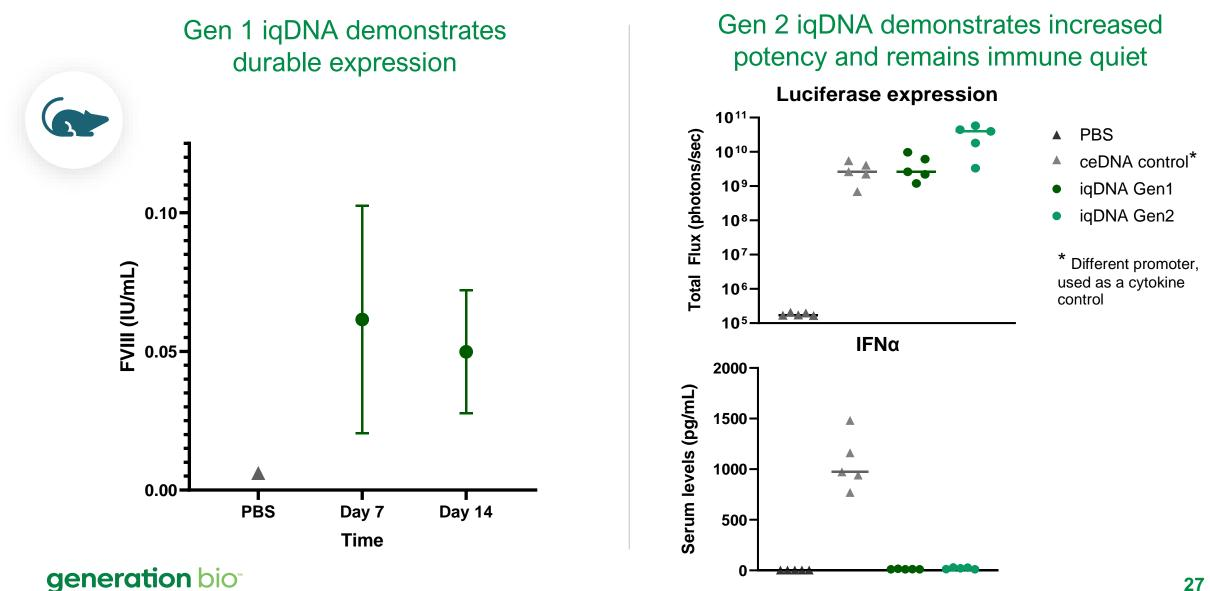
Proprietary rapid enzymatic synthesis enabled the discovery of iqDNA



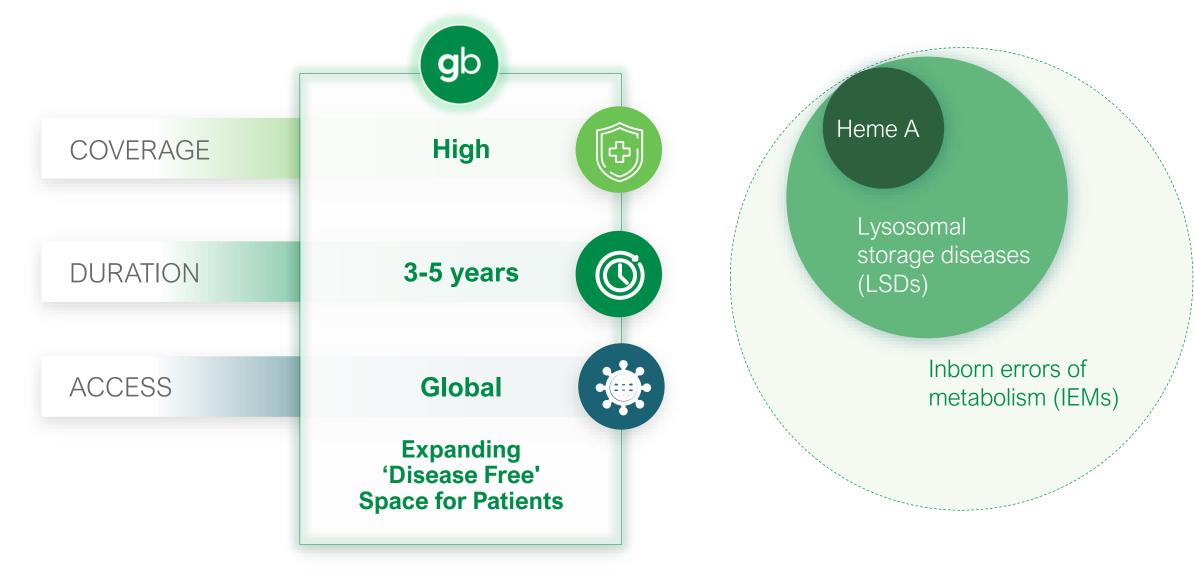
#### iqDNA profile translates to NHPs across LNPs



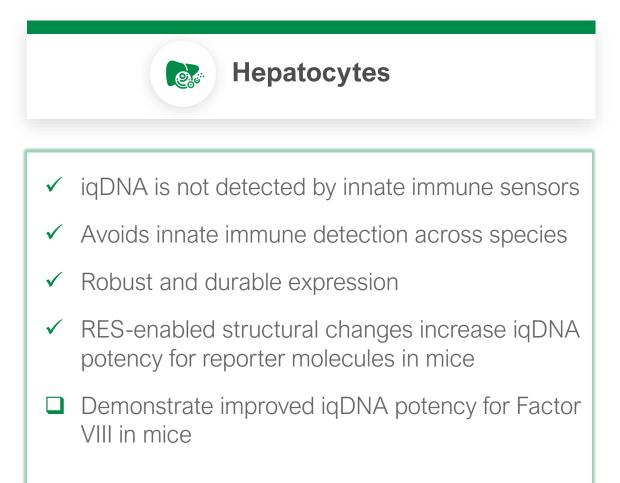
## We are testing a second generation iqDNA with increased potency



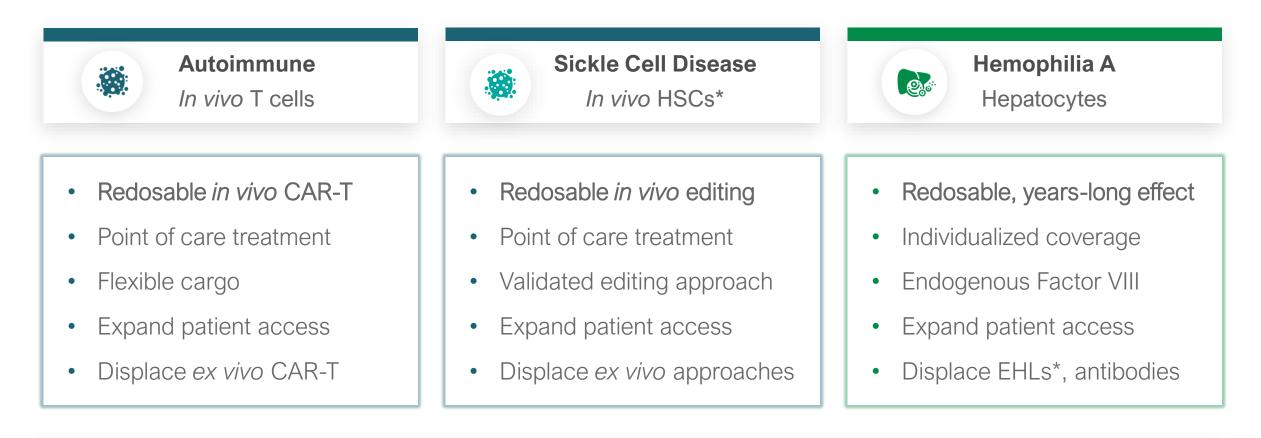
## Hemophilia A profile opens a large set of follow-on indications



## Key 2024 milestones to establish target iqDNA expression levels for liver diseases



## Portfolio focuses on novel approaches to three program areas





Low COGS drive scale, market uptake and share



**Cash runway to 2H 2027** to focus on building clinical programs

> \*Hematopoietic stem cells (HSCs) \*Extended half-life factors (EHLs)

## We're pushing the limits of genetic medicine

And our goal is no limits

Thank You